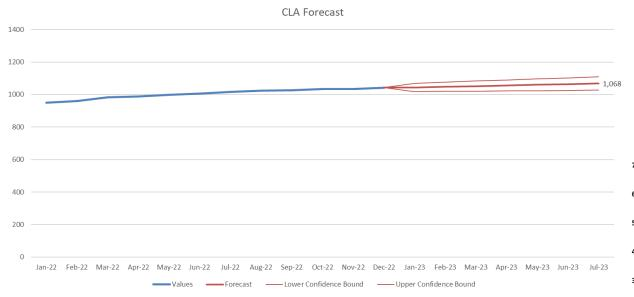
# Children in our Care

Children Looked After Strategic Partnership

Q3 2022-23



# Children in Care: 1,042



Increase in overall number of CiC but rate remains below regional and statistical neighbour average (4<sup>th</sup> lowest in North East)

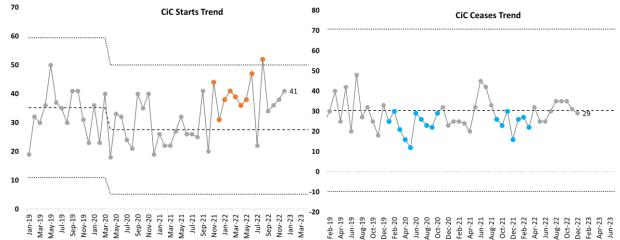
A third of children have been in care for less than 12 months whilst over a quarter have been in care for over 5 years

LoT in care	Under 6 Months	6-12 Months	1-2 Years	2-5 Years	5 Years+
No.	191	130	161	282	278
%	18%	12%	15%	27%	27%

### **34** Unaccompanied Asylum Seeking Children

This will increase as UASC move to Durham through the National Transfer Scheme

Reducing u1 CiC starts as % of all CiC starts Increase in age 1-4 and 10-15 starts Increase in 13-15yr olds in care

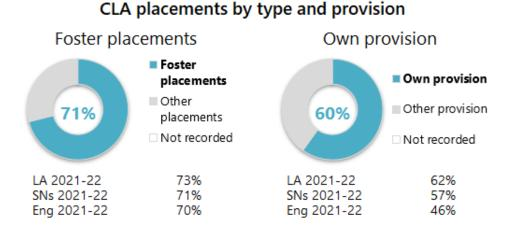


341 children became a child in care277 children left care in Apr-Dec 22



#### 55% of Social Workers in our Children in Care and Care Leavers Teams had fewer than 25 cases, none had 30+

## **Placements and Placement Stability**



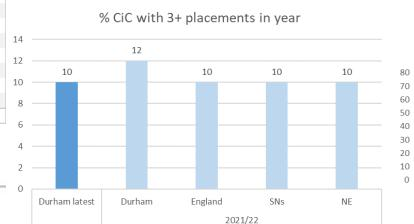
Placement type (open CLA)	Own LA	Private	Other	Total
Foster placement	554	147	40	741
Placed for adoption	26	0	21	47
Placed with parents	0	0	72	72
Independent living	17	26	15	58
Residential employment	0	0	0	0
Residential accommodation	0	0	0	0
Secure Children's Homes	3	2	0	5
Children's Homes	25	79	5	109
Residential Care Home	0	0	0	0
NHS/Health Trust	0	0	1	1
Family Centre	0	3	0	3
Young Offender Institution	0	0	1	1
Residential school	0	0	0	0
Other placements	0	5	1	6
Temporary placement	0	0	0	0
Total placements	625	262	156	1043

A higher proportion of children in Durham are placed in foster placements and in in-house provision than in our benchmarks. Both have also increased from 2020/21

16% increase in Children in Care from 2019/20 - highest increase in 14-17 year olds

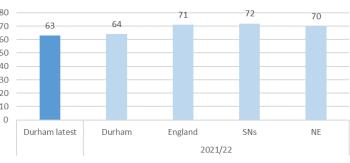
Placement Stability remains an ongoing area of focus – This has improved but is currently worse than /same as 2021/22 benchmarks

### Over 100 children with 3+ placements inc. 6 with 7+ and fewer CiC in long-term placements



C	iC at	2019	23 YTD		
	date	No.	%	No.	%
	0	79	9%	57	5%
	1	46	5%	53	5%
	2	48	5%	46	4%
	3	34	4%	41	4%
	4	34	4%	41	4%
	5	34	4%	37	4%
	6	39	4%	41	4%
	7	35	4%	40	4%
	8	57	6%	51	5%
	9	35	4%	60	6%
	10	49	5%	44	4%
	11	59	7%	59	6%
	12	58	6%	56	5%
	13	62	7%	57	5%
	14	59	7%	85	8%
	15	54	6%	86	8%
	16	57	6%	92	9%
	17	63	7%	96	9%

% CiC for at least 2.5 years and aged under 16 who have been in the same placement for at least 2 years

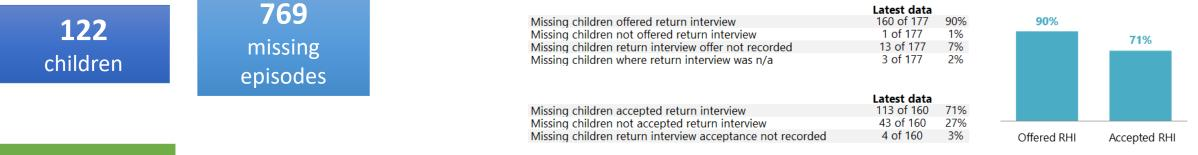


# **Missing Children**

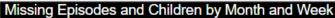
#### 177 of 1214 looked after children had a missing incident in the last 12 months

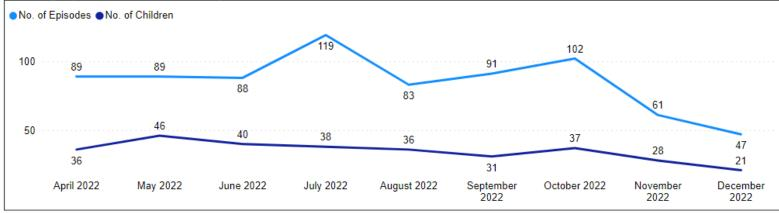
	Latest data	LA 21-22	SNs 21-22	Eng 21-22	
Number of all CLA with a missing incident	177 of 1214	129			
Percentage of all CLA with a missing incident	15%	10%	10%	11%	
Total number of missing incidents for all CLA	1684	892			
Average number of incidents per CLA who went missing	9.5	6.9	6.6	6.3	

#### Missing incidents - return home interviews







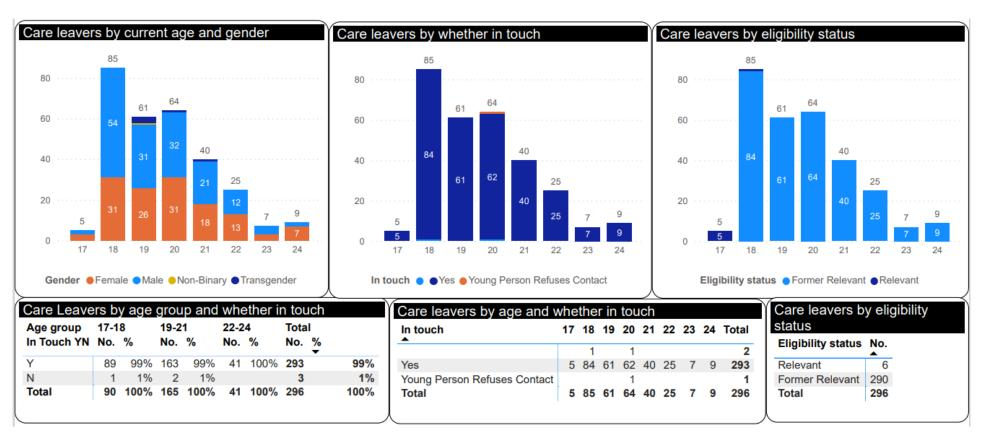


Following easing of lockdown restrictions we saw an increase in children reported missing



### **Care Leavers**

### 255 Care Leavers aged 17-21

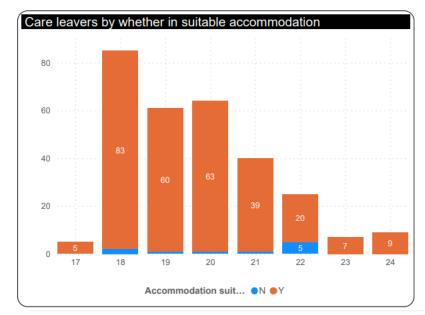


17 of our care leavers are recorded as being unaccompanied asylum seekers (UASC) and 16 are male aged 17-23, 1 female.

Currently have 160 YPS team monitoring open cases in addition to the 255 aged 17-21. Work on data recording is ongoing to ensure accuracy and has improved in touch information



## Care Leavers – suitable accommodation

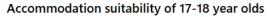


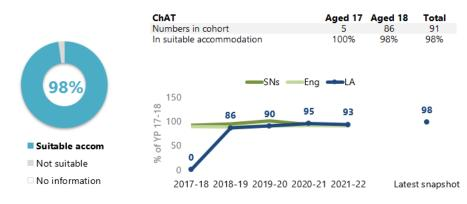
Care leavers by whether in suitable accommodation and age group										
Age group	17-1	8	19-2	1	22-2	24	Tota	I		
Accommodation suitable	No.	%	No.	%	No.	%	No.	%		
Y	88	98%	162	98%	36	88%	286	97%		
Ν	2	2%	3	2%	5	12%	10	3%		
Total	90	100%	165	100%	41	100%	296	100%		

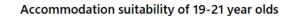
Care leavers in unsuitable accommodation by age and type Accommodation code 18 19 20 21 22 Total S - No fixed abode / homeless 1 1 X - In custody 1 1 5 9 1 Total 2 1 1 5 10 1

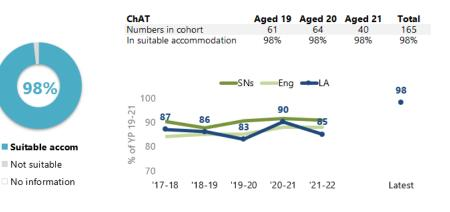
The proportion of care leavers in suitable accommodation aged 17-18 is 98% and for ages 19-21 is also 98%

#### Above benchmarks



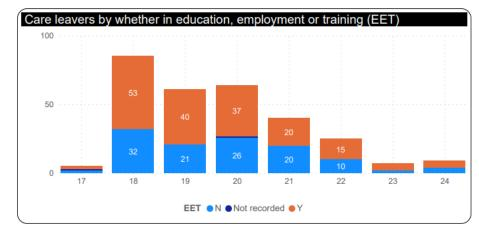








## Care Leavers - Education, Employment or Training



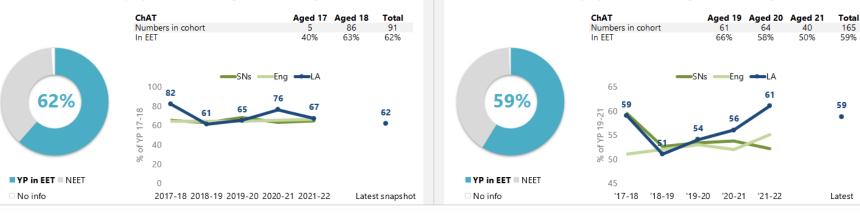
Education, Employment, or Training (EET) of 17-18 year olds

Care leavers activity and a			ucatio	on, em	ployı	ment o	r trair	ning (E
Age group	17-1	8	19-2	1	22-2	4	Tota	d
EET	No.	%	No.	%	No.	%	No.	%
Y	55	61%	97	59%	25	61%	177	60%
Not recorded	1	1%	1	1%			2	1%
N	34	38%	67	41%	16	39%	117	40%
Total	90	100%	165	100%	41	100%	296	100%

The proportion of care leavers in Education, Employment or Training aged 17-18 is 62% which is below benchmarks and has reduced from 67% in 2021/22.

Care leavers not in education, employment on training (NEET) by main education, em	plo	yme	nt c	or tra	ainir	ng (E	EET	) ac	tivity
Main EET activity	17	18	19	20	21	22	23	24	Total
G6 - Young person not in education, employment or training due to pregnancy or parenting		3	2	2	4	3		1	15
G5 - Young person not in education, employment or training: other circumstances	2	23	8	8	6	3			50
G4 - Young person not in education, employment or training because of illness or disability		6	11	16	10	4	2	3	52
Total	2	32	21	26	20	10	2	4	117

For those aged 19-21 this is 59%; above benchmarks (2021/22 National: 55%, Stat Neighbour: 52%)



Education, Employment, or Training (EET) of 19-21 year olds

Durham County Council